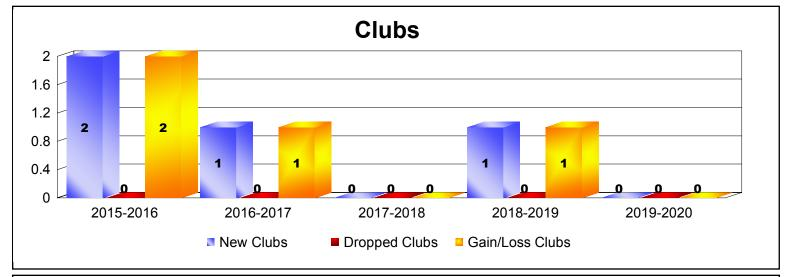
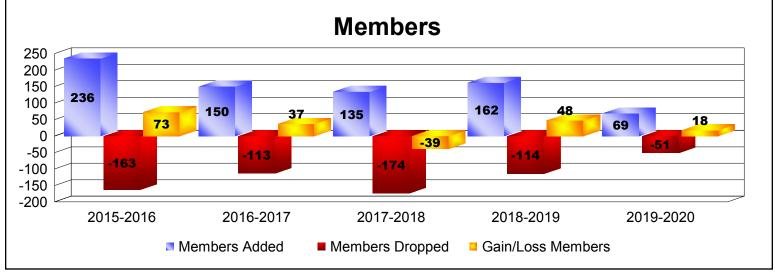
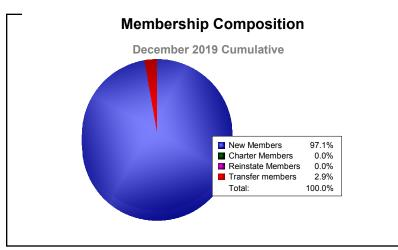
District 114 M

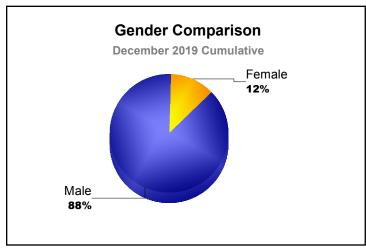
As of December 2019 Cumulative

Year	New Clubs	Dropped Clubs	Gain/ Loss Clubs	New Members	Charter Members	Reinstate Members	Transfer Members	Total Member Added	Total Members Dropped	Gain/ Loss Members
2015-2016	2	0	2	171	63	0	2	236	-163	73
2016-2017	1	0	1	122	22	0	6	150	-113	37
2017-2018	0	0	0	125	1	6	3	135	-174	-39
2018-2019	1	0	1	137	20	0	5	162	-114	48
2019-2020	0	0	0	67	0	0	2	69	-51	18
Average	1	0	1	124	21	1	4	150	-123	27









MBR0065 Page 1 of 1 1/6/2020 4:32:43AM